



www.ehawke.com

Harsh & Hazardous



HAWKE RCG

an

3283 B

TRY IS PURCHASED AS AN INDIVIDUAL TIEN. ICHASED WITH A BODY (SEE 620165). the Share

VOLUME: N/A

No.

ALE: N.T.S


26/07/2018 SHEET 1 OF 1

Body Assembly

For all enquiries please contact Hawke Sales +44 (0) 141 810 9644 E: hhsales1@hubbell.com www.ehawke.com

# The 501/RCG Range. Introducing the ultimate hybrid of cable gland and connector.

The range offers rapid termination and disconnection in a cost-effective package, which can reduce ownership expenses by decreasing the time it takes to carry essential inspection, maintenance, and repair & overhaul.



Over the past 60 years, we've built a reputation for manufacturing the highest quality, safest and easiest to install Cable Glands for Harsh and Hazardous environments.

We constantly strive to improve the installation, maintenance, and inspection process for our customers. That's why our Cable Glands include a range of patented features which can't be found anywhere else. In 2019, we launched our biggest set of gland developments in 25 years and, in 2021, we're pushing the boundaries even further with our RCG Cable Gland and Coupler.

## More than a Cable Gland



# Feduces Downtime

### Plug and play products allow for much faster connection and disconnect than hard wiring.

Hard wiring would require a qualified electrician to power down, disassemble the cable gland and cable from the terminal box/ equipment, gland and rewire both ends of the cable, test and then switch the equipment back on.

This could take several hours. The RCG allows for the replacement of equipment in a matter of minutes onsite – dramatically reducing downtime.

### Reduces Operating Expenses

#### Huge Cost Benefits.

With quicker installation and hook-ups, reduced downtime, minimised errors, and fewer man hours required, huge cost benefits can be achieved across major projects as well as smaller upgrades.

# **Easily** Swap Out Equipment

#### Another Plug and Play Benefit.

The RCG's plug and play technology makes swapping out existing lighting, instrumentation, and other pieces of critical equipment easier than ever. It can also reduce the amount of Ex equipment required by removing the need additional junction boxes.



# Features & Benefits

### **Reduces** Installation Time & Costs

## By pre-terminating, the RCG, the amount of wiring required (onshore and offshore) is dramatically reduced.

RCG cable gland installations can also be tested prior to installation with full QA (Quality Assurance) sign off. This dramatically reduces hook up time but also reduces any margin of error during installation onsite.

The RCG's pre-termination capabilities also make it easier to pre-plan installation deployments with more precise hook-up time predictions. Overall, this can reduce on-site connection, commission, and start-up from weeks to a matter of days.

# Opportunity for Sealed for Life Fittings

### Less Maintenance.

The RCG provides the opportunity to make equipment such as lighting sealed for life. A sealed for life product requires less maintenance which contributes to a reduction in operating expenses and the number of man hours required to carry essential works.

# RCG-SERIES More than a Cable Gland

# % RCG Cable Gland

The 501/RCG Cable Gland combines the features of our market-leading Cable Gland range with the plug and play benefits of a connector.

### Like a Gland, the RCG:

- Can be installed in long term installations
- Offers easy installation
- Suitable for Exe, Zone 1 certified equipment and rated to IP66/67

#### Unlike a Gland, however, the RCG Cable Gland also:

- Can be pre-wired and used with sealed for life equipment or during modular fabrication
- Can be quickly disconnected for replacement and maintenance operations
- Provides an opportunity to reduce the amount of Ex equipment required for an installation

By combining Gland and Connector technology, the RCG offers a rapid connect solution that is much more than a Cable Gland.

**501/RCG** Increased Safety, Dust Protection Certified ATEX / IECEx / UKEx

International Approvals



- Quick disconnect pin and socket arrangement inside the body of a gland
- Reversible Armour Clamp For all types of armour and braid
- Patented Cable Gland Tightening Guide
  Helps prevent damage caused by over tightening
- Unique Rear Seal Offering ultimate sealing over an extremely wide cable acceptance range

The 501/RCG is certified Exe/Ext, and can be used for quick field connection of cables to equipment where historically hard wiring methods are used. The product offers cost savings when carrying out essential inspection and maintenance activities, including the capability to quickly swap out equipment on-site.

501/RCG Selection Table									
Body Size	Seal/Ring Size	Inner Sheath	Outer Sheath		Steel Wire Armour/Tape/Braid		Entry Thread	Max Hexagon Dimensions	
		Max	Min	Max	Orientation 1	Orientation 2		Across Flats	Across Corners
4-Pin	Os	8.1	5.5	12	0.8-1.25	0-0.8	M20	24	26.5
	0	11.4	9.5	16	0.8-1.25	0-0.8		24	26.5
	A	14.3	12.5	20.5	0.8-1.25	0-0.8		30	32.5
6-pin	0	11.4	9.5	16	0.8-1.25	0-0.8	M25	24	26.5
	А	14.3	12.5	20.5	0.8-1.25	0-0.8		30	32.5
	В	19.7	16.9	26	1.25-1.6	0-0.7		36	39.5
	B(AR)	19.7	16.9	26	0.9-1.25	0.5-0.9		36	39.5

For Alternative Ring with 6-pin B size add "AR" to end of code string

Technical Data				
Ingress Protection	IP66, IP67			
Deluge Protection	to DTS01			
Voltage Rating	300VAC / 212VDC			
Ampage	Dependent on conductor size, see T-Rating Selection Table			
Conductor Sizes	0.75mm <sup>2</sup> - 6mm <sup>2</sup>			
<b>Over Insulation Acceptance Diameters</b>	Entry Side: Ø4.75mm Body Side: Ø5.50mm			
Operating Temperature	-60°C to +60°C (may be limited by T-Class)			
	ATEX/IECEx			
ATEX/IECEx Protection Class	Ex II 2 GD Ex eb IIC T6/T5 Gb, Ex tb IIIC T80°C/95°C Db Suitable for use in Zone 1, Zone 21, Zone 2 and Zone 22			
ATEX Certificate No	CML20ATEX3217X			
IECEx Certificate No	CML20.0137X			
<b>Construction &amp; Test Standards</b>	IEC/EN 60079-0, IEC/EN 60079-7 and IEC/EN 60079-31			
Additional Certifications	Inmetro: IEx 21.0011X UKEx: CML21UKEX3073X			

Ordering Information					
Name	501/RCG	Product Type			
Number of Pins	4	4 Pins			
	6	6 Pins			
Body style	E	Entry (Supplied with Energised Cap)			
	В	Body (Supplied with Energised Cap)			
	G	Entry and Body (Supplied with Transit Caps)			
Contact size	А	0.75mm2 - 1.5mm2			
Selection only required for Body Style E and G	В	2.5mm2			
	С	4/6mm2			
	Х	N/A for Bodies			
Cable OD	S	OS (4way)			
Selection only required for Body Style B and G	0	O (4/6way)			
	A	A (4/6way)			
	В	B (6way)			
	Х	N/A for Entries Only			
Supplied Brass Nickel Plated as standard Crimp tool for Entry assembly recommended, order part code HTC2 Insert tool for Entry assembly required, order part code RCGT1 For Alternative threaded entries, a 476 thread adaptor may be required For additional clamping and to meet IEC EN BS 60079-14 10.3, the GMC can be used with the 501/RCG When purchasing Entry component, the required conductor size must be specified					

Order Example: 501/RCG-4-G-B-A

T-Rating Selection Table					
Conductor Size	T6 +60°C	T5 +50°C			
0.75mm <sup>2</sup>	5A	5A			
1.5mm <sup>2</sup>	5A	5A			
2.5mm <sup>2</sup>	10A	16A			
4mm <sup>2</sup>	12A	18A			
6mm <sup>2</sup>	20A	30A			

Product Amp Rating is dependent on conductor size used in installation. Product comes marked with all T-ratings as standard
 Other conductor sizes between the sizes of 0.75mm<sup>2</sup> - 6mm<sup>2</sup> may be used.
 If the conductor size is not stated in the table above, the max ampage is restricted to the closest size rounded down.

E.g. 3mm<sup>2</sup> conductor size would be limited to 10A if used in a T6 classification. - If a mixture of conductor sizes is used, the ampage must be restricted to the smallest diameter used.

- This product may not be connected or disconnected under load.



# **7 RCG Coupler**

The RCG coupler allows an installer to extend an existing piece of cable without the need to use a junction box, or a more permanent splice kit.

It combines two RCG cable glands and a simple termination system to make upgrading installations fast and easy while incorporating plug and play technology for future use.




The drive for improvements in performance and efficiency has led to better performing and, in most cases, smaller equipment such as lighting, gas detectors and more. We've seen this particularly in the lighting industry with the benefits of LEDs. No longer constrained by a fixed lamp size, luminaire design has become smaller to make the most of the LED technology it houses.

The RCG coupler can bridge this gap between new and existing technology/ installations on any facilities such as Rigs and FPSOs. International Approvals

501/RCG Coupler

Increased Safety, Dust Protection Certified ATEX / IECEx / UKEx



The **501/RCG Coupler** is certified Exe, and is an inline quick connection product suitable for use as a cable extension device or an alternative to a junction box. Suitable for all types of cable, including unarmoured, armoured and braided.

501/RCG Coupler Selection Table									
Body Size	Seal/Ring Size	Inner Sheath	Outer	Outer Sheath		Steel Wire Armour/Tape/Braid		Max Hexagon Dimensions	
		Max	Min	Мах	Orientation 1	Orientation 2	Across Flats	Across Corners	
4-Pin	Os	8.1	5.5	12	0.8-1.25	0-0.8	24	26.5	
	0	11.4	9.5	16	0.8-1.25	0-0.8	24	26.5	
	A	14.3	12.5	20.5	0.8-1.25	0-0.8	30	32.5	
6-pin	0	11.4	9.5	16	0.8-1.25	0-0.8	24	26.5	
	A	14.3	12.5	20.5	0.8-1.25	0-0.8	30	32.5	
	В	19.7	16.9	26	1.25-1.6	0-0.7	36	39.5	
	B (AR)	19.7	16.9	26	0.9-1.25	0.5-0.9	36	39.5	

For Alternative Ring with 6-pin B size add "AR" to end of code string

Technical Data						
Ingress Protection	IP66, IP67					
Deluge Protection	to DTS01					
Voltage Rating	300VAC / 212VDC					
Ampage	Dependent on conductor size, see T-Rating Selection Table					
Conductor Sizes	0.75mm <sup>2</sup> - 6mm <sup>2</sup>					
Over Insulation Acceptance Diameter	Ø5.50mm					
Operating Temperature	-60°C to +60°C (may be limited by T-Class)					
	ATEX/IECEx					
ATEX/IECEx Protection Class	Ex II 2 GD Ex eb IIC T6/T5 Gb, Ex tb IIIC T80°C/95°C Db Suitable for use in Zone 1, Zone 21, Zone 2 and Zone 22					
ATEX Certificate No	CML20ATEX3217X					
IECEx Certificate No	CML20.0137X					
Construction & Test Standards	IEC/EN 60079-0, IEC/EN 60079-7 and IEC/EN 60079-31					
Additional Certifications	Inmetro: IEx 21.0011X UKEx: CML21UKEX3073X					

### **Ordering Information**

Name	501/RCG	
Number of cores	4	4 pins
	6	6 pins
Body style	С	Coupler
Cable OD	S	OS (4way)
	0	O (4/6way)
	А	A (4/6way)
	В	B (6way)
	upplied Brass Nickel Plated as standard meet IEC EN BS 60079-14 10.3, the GMC	

A flange mount can be purchased as a separate line item, for details contact Hawke Technical

Order Example: 501/RCG-4-C-A

T-Rating Selection Table					
Conductor Size	T6 +60°C	T5 +50°C			
0.75mm <sup>2</sup>	5A	5A			
1.5mm <sup>2</sup>	5A	5A			
2.5mm <sup>2</sup>	10A	10A			
4mm <sup>2</sup>	12A	18A			
6mm²	20A	30A (4pin) 25A (6pin)			

Product Amp Rating is dependent on conductor size used in installation. Product comes marked with all T-ratings as standard
 Other conductor sizes between the sizes of 0.75mm<sup>2</sup> - 6mm<sup>2</sup> may be used.
 If the conductor size is not stated in the table above, the max ampage is restricted to the closest size rounded down.


E.g. 3mm<sup>2</sup> conductor size would be limited to 10A if used in a T6 classification. - If a mixture of conductor sizes is used, the ampage must be restricted to the smallest diameter used.

- This product may not be connected or disconnected under load.

# Accessories

### **Connection Solutions**

To easily overcome fitting issues, we have produced an extensive range of thread adaptors, reducers and fittings. These enable interconnection of dissimilar sized connections on cable glands and enclosures while remaining compliant with international standards and approvals. This ensures that the integrity of equipment and safety in hazardous environments is not compromised.



### **Designed and Manufactured in the UK**

All of our cable glands and related accessories are designed and manufactured from our world-class facility in Manchester, UK where they have been produced for over 60 years.



### Visit the Hawke website to see our full range of accessories



# GLAND MOUNTED CLAMP

# **Cost effective damage prevention**

Hawke's Gland Mounted Clamp (GMC) can be used with any Hawke cable glands which form a seal on the outer seal of a cable to provide additional cable support and pullout resistance.

Installing a gland mounted clamp is a cost effective solution to prevent potential costly damage to cables and glands.

- Can be fitted to old or new Hawke cable gland designs
- 3 part design allowing retrospective fitting
- Supplied with unarmoured and armoured options





#### **United Kingdom**

Hawke International Oxford Street West Ashton-under-Lyne Lancashire OL7 0NA Tel: +44 (0) 161 830 6695 Fax: +44 (0) 161 830 6698 Email: sales@ehawke.com

Hubbell Scotland 388 Hillington Road Glasgow G52 4BL Tel: +44 (0) 141 882 9029 Fax: +44 (0) 141 883 3704 Email: info@hubbell-scotland.com

U.S.A.

Hawke International U.S.A. 4140 World Houston Parkway Suite 130 Houston TX 77032 Tel: +1 (281) 445 7400 Fax: +1 (281) 445 7404 E-mail: america@ehawke.com

**Middle East** 

Building No. 5EA Office No. G03 Dubai Airport Free Zone (DAFZ) PO Box 23529 Dubai UAE Tel: +974 6612 0728 Email: middle-east@ehawke.com

Asia Pacific

130 Joo Seng Road #03-02 Singapore 368357 Tel: +65 6282 2242 Fax: +65 6284 4244 Email: asia@ehawke.com

Korea

512 Hyosung Intellian 681-3 Deungchon Dong Kangseo-Gu Seoul 157-030 Korea Tel: +82 2 2063 3719 Fax: +82 2 2603 7386 Mob: +82 10 9977 6349 Email: yyu@hubbell.com.sg

China

Room H/I 18F No. 728 Pudong Avenue Shanghai International Ocean and Finance Building Shanghai 200120 P.R. China Tel: +86 (21) 3392 6550 ext. 317 Fax: +86 (21) 3392 6551 Mob: +86 139 1829 4175 Email: weiyi@hubbell.com.cn



WKE RCG MINI V1 MARCH 2021

HUBBELL

Harsh & Hazardous